# **GROWERTALKS** | greenPROFIT

**Print & Digital Material and Design Specifications** 












#### **E-NEWSLETTERS**



Acres of buZZ!, Acres Online, Bloom Beat, buZZ!, GreenTalks, Nursery & Landscape Insider, Perennial Pulse, PestTalks, Tech On Demand, Tropical Tropics

Header Banner [ 730 x 120 ] Side Banner [ 120 x 240 ] Table of Contents Banner [ 360 x 180 ] Content Banner [ 560 x 75 ]

Footer Banner [ 555 x 100 ]

#### DIGITAL EDITION



Header Banner [800 x 120]

#### **PUBLICATION WEBSITES**





#### GROWERTALKS.COM. GREENPROFIT.COM

Take-Over Banner [ 640 x 480 ] Fly-In Banner [ 300 x 250 ]

Header Banner [ 970 x 120 ] Additional artwork required [300 x 250]

> Article Banner [ 120 x 240 ] Block Banner [300 x 250]

#### **CALIFORNIA TRIALS**



#### **CALIFORNIATRIALS.COM**

Header Banner [ 970 x 120 ] Additional artwork required [ 300 x 250 ] Block Banner [ 300 x 250 ]

#### HORTCALENDAR



#### HORTCALENDAR.COM

Header Banner [ 728 x 90 ] Block Banner [ 300 x 250 ] Side Banner [ 120 x 240 ]

#### **Print & Digital Material and Design Specifications**

#### **Publication Trim Size**

9 x 10.875 in. (229 x 276 mm)

#### **Printing**

Cover, half-web offset; body, web offset

#### **Binding**

Perfect bound. 1/8 in. (4 mm) grind at spine

#### Screen

150 line (60 lines per centimeter)

#### **Bleed Page Size**

9.25 x 11.125 in. (235 x 286 mm)

#### **EMAIL ALL PRINT ADVERTISING MATERIALS to:**

#### Jackie Batson

Production Specialist

ph 1.630.277.9823

email jbatson@ballpublishing.com

FTP upload available. Please call for instructions to verify your upload with Jackie.

Preferred medium for advertiser-supplied printed ad materials is high-resolution (minimum resolution 300 dpi), press-ready PDFs.

#### **EMAIL ALL DIGITAL ADVERTISING MATERIALS to:**

#### **Denielle Noe**

Publishing Assistant

ph 1.630.588.3233

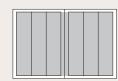
email dnoe@ballpublishing.com

Exact dimensions (pixels); jpg or gif; file size ≤100kb; URL is requested for each ad. Animation allowed. Flash not accepted for e-newsletters.

#### SHIP ALL INSERTS PREPAID to:

#### Schumann Printers, Inc.,

Attn: Insert Warehouse Building #2, 200 Swarthout Road, Fall River, WI 53932



#### 2-Page Spread

Live Area: 17 in. x 9.875 in. Trim: 18 in. x 10.875 in. Bleed: 18 25 in x 11 125 in



#### 1/2-Page (horizontal) Live Area: 7.5 in. x 4.625 in.

Bleed option available\*



#### Full Page

Live Area: 8 in. x 9.875 in. Trim: 9 in. x 10.875 in. Bleed: 9.25 in. x 11.125 in.



1/3-Page (square) 4.875 in. x 4.625 in.




#### 2/3-Page (vertical)

Live Area: 4.875 in. x 9.375 in. Bleed option available\*



1/3-Page (vertical) Live Area: 2.375 in. x 9.375 in.





#### 1/2-Page Spread

Live Area: 16.5 in. x 4.625 in. Bleed: 18.25 in. x 5.5 in.



1/6-Page (vertical) 2.375 in. x 4.625 in.



There is no extra charge for a bleed page.



Scan QR code for ad templates and bleed instructions.



#### ballpublishing.com/productionguidelines

ADVERTISING CLOSE		MATERIAL DUE
GrowerTalks   Green Profit		Print & Digital
January	11-25-24	12-6-24
February	12-23-24	1-6-25
March	1-24-25	2-6-25
April	2-24-25	3-6-25
May	3-24-25	4-7-25
June	4-24-25	5-6-25
July	5-23-25	6-6-25
August	6-24-25	7-7-25
September	7-24-25	8-6-25
October	8-25-25	9-5-25
November	9-24-25	10-6-25
December	10-24-25	11-6-25

#### **Enhancements**

Custom pieces, polybag inserts, gate fold, bind-in cards, heavy stock, metallic ink, and PMS match colors are available. Contact your account manager for information and pricing.

Pricing for maximum full page 2-sided insert, does not include additional postage or poly-bagging charges. Charges depend on quantity specified by customer. No postage fee for inserts that conform to Media Kit specs.

# FULL PAGE AD

#### **ORANGE BOX:**

Live Area: 8 in. x 9.875 in.

When doing a bleed ad we suggest keeping ALL type and critical graphics within this orange live/safe area. It ensures there is enough space around your ad to account for gutter space and readability.

#### **PINK BOX:**

**Trim Size:** 9 in. x 10.875 in.

#### **BLUE BOX:**

Bleed Size: 9.25 in. x 11.125 in.

# 2-PAGE SPREAD AD

#### **ORANGE BOX:**

**Live Area:** 17 in. x 9.875 in.

When doing a bleed ad we suggest keeping ALL type and critical graphics within this orange live/safe area. It ensures there is enough space around your ad to account for gutter space and readability.

#### **PINK BOX:**

**Trim Size:** 18 in. x 10.875 in.

**BLUE BOX:** 

**Bleed Size:** 18.25 in. x 11.125 in.



# 2/3-PAGE (VERTICAL) AD—

Left-hand page

#### **GREY BOX:**

# Standard Non-Bleed Ad:

4.875 in. x 9.375 in.

This non-bleed ad will work on a right or left-hand page.

#### **BLEED OPTION:**

If you choose this BLEED option, you'll need to supply us with 2 versions. One conforming to this template and one conforming to the RIGHT-HAND template on the following page.

#### **ORANGE BOX:**

Live Area: 5.25 in. x 10.3825 in. Keep ALL type and critical graphics within this orange live/safe area.

#### **PINK BOX:**

Trim Size: 5.625 in. x 10.875 in.

#### **BLUE BOX:**





Right-hand page

#### **GREY BOX:**

# Standard Non-Bleed Ad:

4.875 in. x 9.375 in.

This non-bleed ad will work on a right or left-hand page.

#### **BLEED OPTION:**

If you choose this BLEED option, you'll need to supply us with 2 versions. One conforming to this template and one conforming to the RIGHT-HAND template on the preceding page.

#### **ORANGE BOX:**

Live Area: 5.25 in. x 10.3825 in. Keep ALL type and critical graphics within this orange live/safe area.

#### **PINK BOX:**

Trim Size: 5.625 in. x 10.875 in.

#### **BLUE BOX:**

Bleed Size: 5.75 in. x 11.125 in.

Blue area will be trimmed off.

# 1/2-PAGE (HORIZONTAL) AD

#### **GREY BOX:**

## Standard Non-Bleed Ad: 7.5 in. x 4.625 in.

This non-bleed ad will work on a right or left-hand page.

**BLEED OPTION: ORANGE BOX:** 

Live Area: 8.25 in. x 5.1325 in.

Keep ALL type and critical graphics within this orange live/safe area.

**PINK BOX:** 

Trim Size: 9 in. x 5.375 in.

**BLUE BOX:** 

Bleed Size: 9.25 in. x 5.5 in. Blue area will be trimmed off.



# 1/2-PAGE (VERTICAL) ISLAND AD—Left-hand page

#### **GREY BOX:**

Standard Non-Bleed Ad: 4.875 in. x 6.875 in.

This non-bleed ad will work on a right or left-hand page.

#### **BLEED OPTION:**

If you choose this BLEED option, you'll need to supply us with 2 versions. One conforming to this template and one conforming to the RIGHT-HAND template on the following page.

#### **ORANGE BOX:**

Live Area: 5.375 in. x 7.3825 in. Keep ALL type and critical graphics within this orange live/safe area.

#### **PINK BOX:**

Trim Size: 5.625 in. x 7.625 in.

#### **BLUE BOX:**

# 1/2-PAGE (VERTICAL) ISLAND AD—Right-hand page

**GREY BOX:** 

## Standard Non-Bleed Ad: 4.875 in. x 6.875 in.

This non-bleed ad will work on a right or left-hand page.

#### **BLEED OPTION:**

If you choose this BLEED option, you'll need to supply us with 2 versions. One conforming to this template and one conforming to the LEFT-HAND template on the preceding page.

#### **ORANGE BOX:**

Live Area: 5.375 in. x 7.3825 in.

Keep ALL type and critical
graphics within this orange
live/safe area.

#### **PINK BOX:**

Trim Size: 5.625 in. x 7.625 in.

#### **BLUE BOX:**

Bleed Size: 5.75 in. x 7.75 in. Blue area will be trimmed off.

# 1/2-PAGE (HORIZONTAL) SPREAD AD

#### **GREY BOX:**

Standard Non-Bleed Ad: 16.5 in. x 4.625 in.

#### **BLEED OPTION: ORANGE BOX:**

Live Area: 17.25 in. x 5.1325 in.

When doing a bleed ad we suggest keeping ALL type and critical graphics within this orange live/safe area. It ensures there is enough space around your ad to account for gutter space and readability.

#### **PINK BOX:**

Trim Size: 18 in. x 5.375 in.

#### **BLUE BOX:**

Bleed Size: 18.25 in. x 5.5 in. Blue area will be trimmed off.



# 1/3-PAGE (VERTICAL) AD— Left-hand page

#### **GREY BOX:**

#### **Standard Non-Bleed Ad:**

2.375 in. x 9.375 in.

This non-bleed ad will work on a right or left-hand page.

#### **BLEED OPTION:**

If you choose this BLEED option, you'll need to supply us with 2 versions. One conforming to this template and one conforming to the RIGHT-HAND template on the following page.

#### **ORANGE BOX:**

Live Area: 2.875 in. x 10.375 in.

Keep ALL type and critical graphics within this orange live/safe area.

#### **PINK BOX:**

Trim Size: 3.125 in. x 10.875 in.

#### **BLUE BOX:**

Bleed Size: 3.25 in. x 11.125 in. Blue area will be trimmed off.

# 1/3-PAGE (VERTICAL) AD—

Right-hand page

#### **GREY BOX:**

## **Standard Non-Bleed Ad:**

2.375 in. x 9.375 in.

This non-bleed ad will work on a right or left-hand page.

#### **BLEED OPTION:**

If you choose this BLEED option, you'll need to supply us with 2 versions. One conforming to this template and one conforming to the LEFT-HAND template on the preceding page.

#### **ORANGE BOX:**

Live Area: 2.875 in. x 10.375 in. Keep ALL type and critical graphics within this orange live/safe area.

#### **PINK BOX:**

Trim Size: 3.125 in. x 10.875 in.

#### **BLUE BOX:**

Bleed Size: 3.25 in. x 11.125 in.

Blue area will be trimmed off.



Right or left-hand page. No Bleed options.

# 1/3 Square Ad: 4.875 in. x 4.625 in. 1/6 Vertical Ad: 2.375 in. x 4.625 in.